# KCIA Student Services

Engagement, Demographics and Services

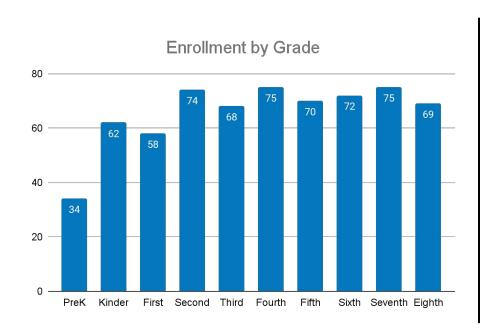


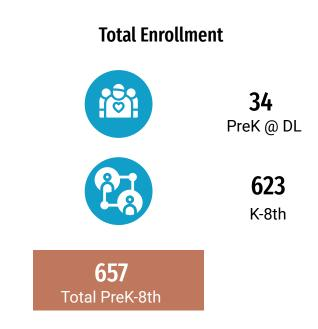
### **Engagement Measures**

### Enrollment

#### **KCIA Enrollment Update**

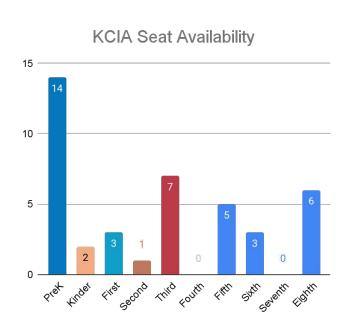
**Updated December 12, 2024** 

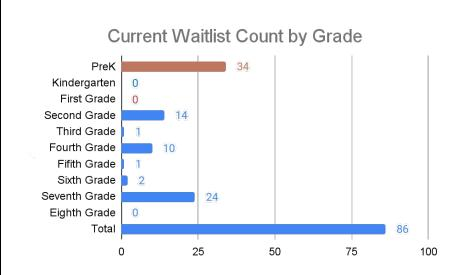




### **Open Seats and Waitlist Count**

**Updated December 12, 2024** 





## Attendance

### **KCIA % Present Daily**

Average % Present Daily-updated December 12, 2024

K-8th Grade

91.89%



Average % of student body present each day **Elementary** 

92.09%



Average % of K-4th graders present each day Middle School

91.66%



Average % of 5th-8th graders present each day

#### **KCIA Tiered Report**

**Updated December 12, 2024** 

K-8 Tier 1

73%

K-8 Tier 2

19.8%

K-8 Tier 3

7.2%

**KCIA Attendance Tiers** 

The KCIA School-wide Attendance Plan analyzes student attendance data and prescribes intervention strategies in tiered levels. All students receive foundational strategies to encourage healthy attendance rates.

Tier 1 = attending at a rate of 90-100% Tier 2= attending at a rate of 80-89% Tier 3= attending at a rate below 80%

## **Demographics**

#### **Countries of Birth**

KCIA students come from 31 countries. Currently 16% of our students are immigrants or refugees. Refugee students may belong to a nationality that is not the same as his/her birth country. Refugee families are often forced to flee their countries of nationality to the safety of a nearby refugee camp or evacuation point. Many of our students are born in refugee camps before arriving in the United States. For example, a student may have been born in Slovakia but his/her nationality is Somali.

Afghanistan	Burundi	Cameroon	Central Af	frican Rep	ublic	Chad Co	lombia	Cuba	Djibouti
Egypt Eritre	a Ethiopia	Guatemala	Honduras	Iraq	Kenya	Malawi	Myanr	mar	Mexico
Nicaragua	Peru South	n Africa Slova	kia Soı	malia	Sudan	Els	Salvador	Syria	
Tanzania	Thailand	Turkey	Uganda	United	d States	Vie	etnam	Zaire	

#### **Home Languages**

KCIA families speak 20 languages. Both written and spoken home-school communication is routinely translated and provided as options for parents in addition to English communication.

Arabic MaiMai		Burmese	English	
French	Karen	Kinyarwanda	Marshallese	
Dari	Dari Pashto		Somali	
Spanish	Swahili	Kiswahili	Vietnamese	
Mashaguli Amharic		Oromo	Songolo	

#### **Student Demographics**

